



FY2024 System Performance Measures

PRELIMINARY DATA

MISSOURI BALANCE OF STATE COC

What are the System Performance Measures?

- ICA A series of 7 measures designed to assess system-wide performance
- ICA HUD uses SPMs to compare CoC performance year-to-year – not compare CoCs to other CoCs
- ICA Data pulled from HMIS reports
- ICA Have the option to resubmit last year's data
 - ICA If resubmit, resubmit all measures
 - ICA Can't resubmit only some measures



Why do the SPMs Matter?



HUD bases funding decisions for the CoC in part on the data submitted



SPM data helps inform local and national planning efforts

System Performance Measures



Measure 1: Length of Time Homeless



Measure 2: Returns to Homelessness



Measure 3: Number of Persons Experiencing Homelessness



Measure 4: Employment and Income Growth for persons in CoC Projects

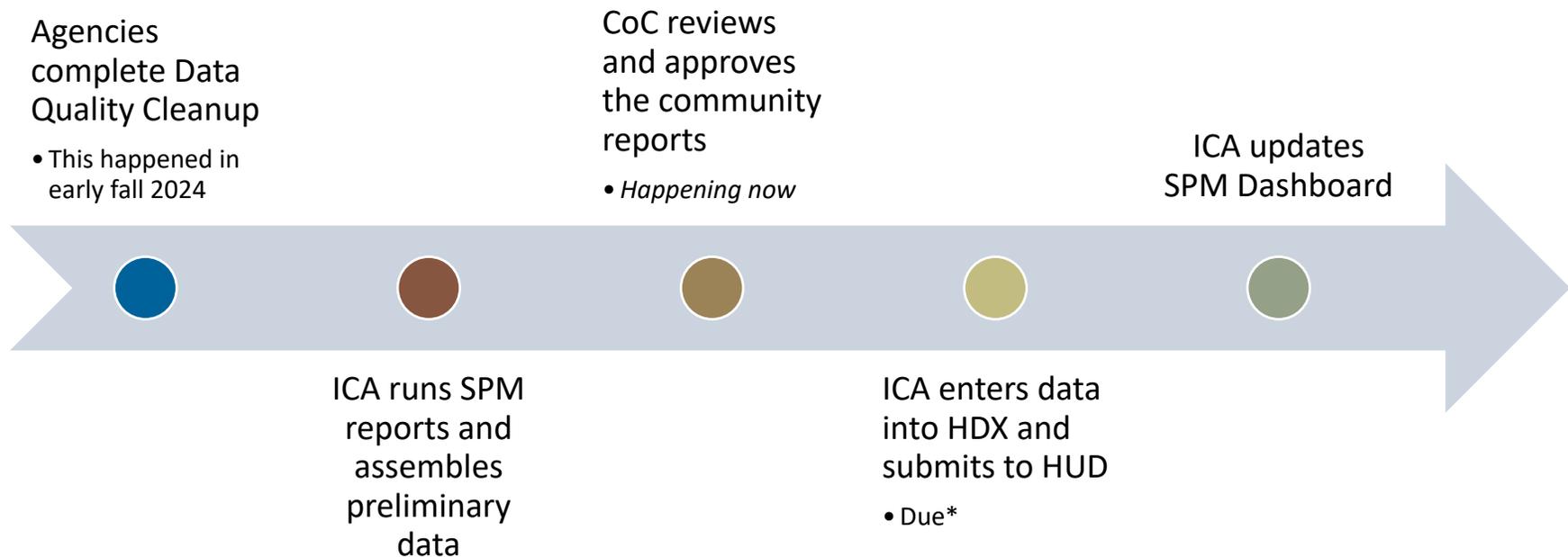


Measure 5: Number First Time Homeless



Measure 7: Successful Exits from Outreach and Successful Exits/Retention in Permanent Housing

What is the data submission process?



Measure 1: Length of Time Homeless

Goal: ↓

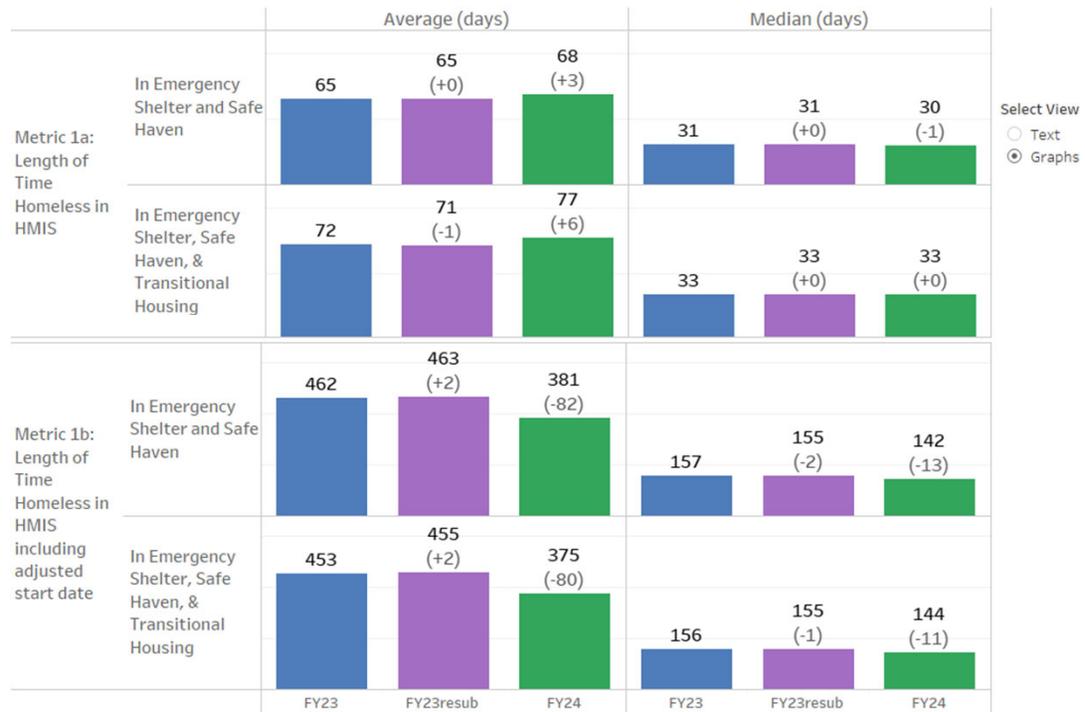
		Average LoT (Days)		Median LoT (Days)	
Metric 1a: LoT HMIS	ES/SH/TH	↑	↑	↓	↓
	ES/SH/TH and PH	↑	↑	--	--
Metric 1b: LoT Self-Reported	ES/SH/TH	↓	↓	↓	↓
	ES/SH/TH and PH	↓	↓	↓	↓

FY2024 compared to FY2023 original submission
 FY2024 compared to FY2023 resubmission



HUD System Performance Measures

Measure 1: Length of Time Persons Remain Homeless



Select View
 Text
 Graphs

Copyright 2023 Institute for Community Alliances. All Rights Reserved.

Measure 2: Returns to Homelessness

Goal: ↓

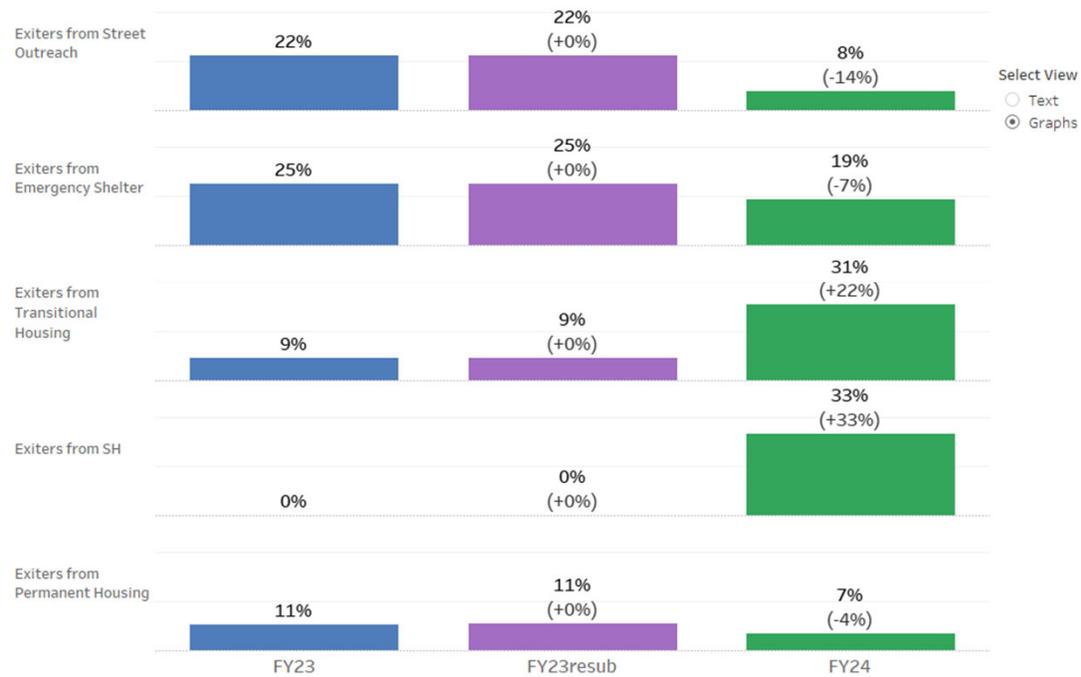
Exits from:	Returns within 2 years	
Street Outreach	↓	↓
Emergency Shelter	↓	↓
Safe Haven	↑	↑
Transitional Housing	↑	↑
Permanent Housing	↓	↓

FY2024 compared to FY2023 original submission
FY2024 compared to FY2023 resubmission



HUD System Performance Measures

Measure 2: Returns to Homelessness following Exits to Permanent Housing Destinations



Copyright 2025 Institute for Community Alliances. All Rights Reserved.

Measure 3: Number of Persons Experiencing Homelessness

Goal: ↓

	Emergency Shelter		Safe Haven		Transitional Housing	
Annual Count	↓	↓	↑	↑	↑	↑

FY2024 compared to FY2023 original submission
FY2024 compared to FY2023 resubmission



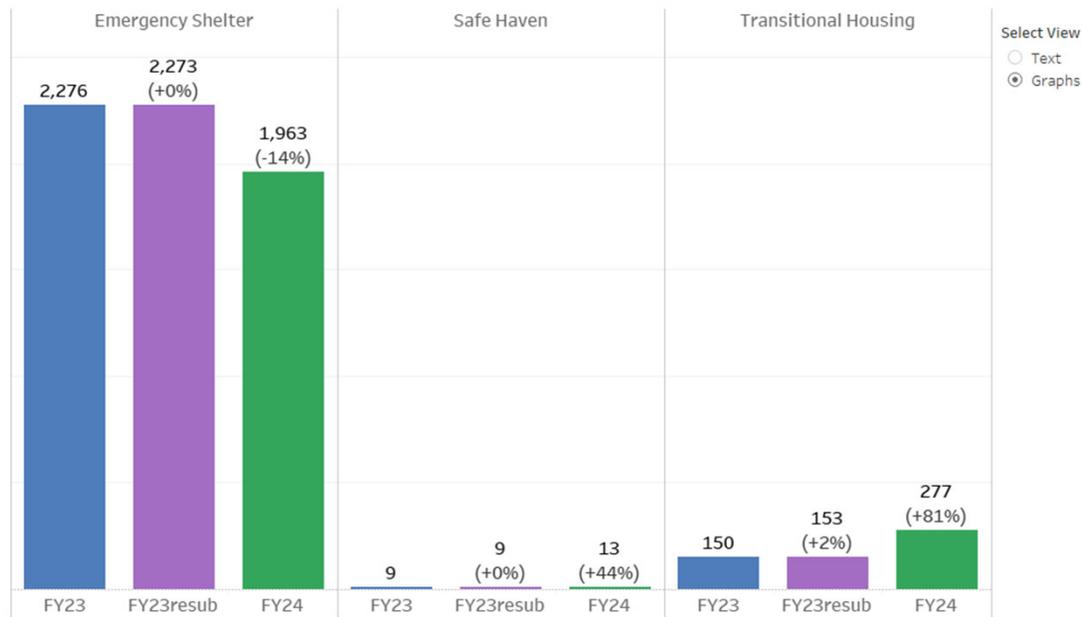
HUD System Performance Measures

Measure 3: *Number of Persons Experiencing Homelessness*



Metric 3.2 – Change in Annual Counts

This measures the change in annual counts of sheltered homeless persons in HMIS.



Copyright 2025 Institute for Community Alliances. All Rights Reserved.

Measure 4: Increases in Income for CoC- funded projects

Goal: ↑

Increases in:	Adult Leavers		Adult Stayers	
Earned Income	↓	↓	↓	↓
Non-employment Income	↑	↑	↑	--
Total Income	↓	↓	↑	↓

FY2024 compared to FY2023 original submission
 FY2024 compared to FY2023 resubmission

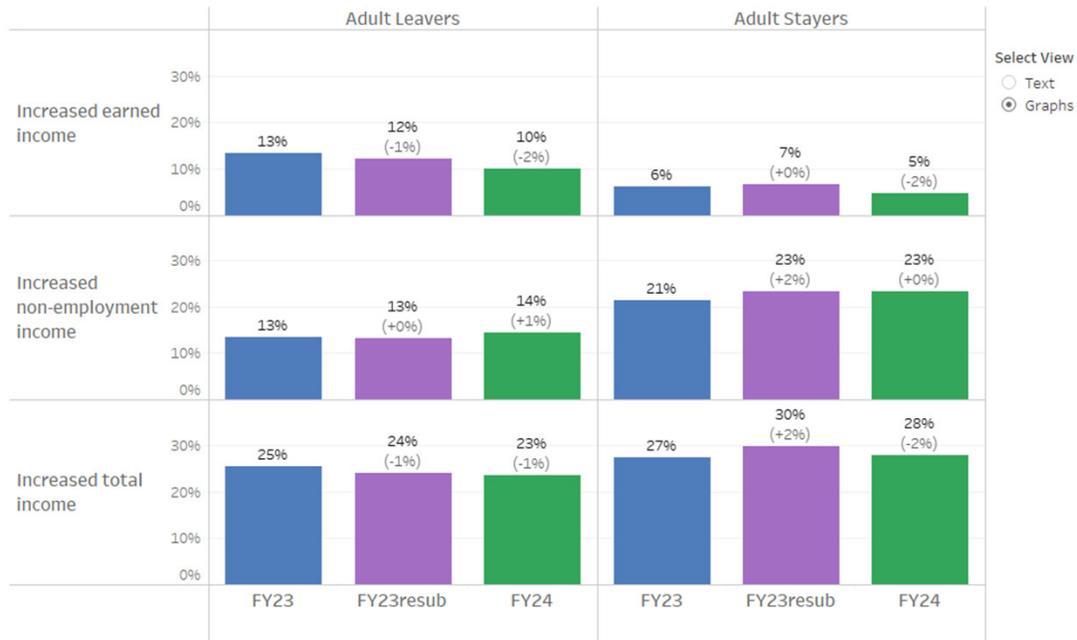


HUD System Performance Measures

Measure 4: *Income Growth for Homeless Persons in CoC-funded Projects*



From HDX: This measure is divided into six tables capturing employment and non-employment income changes for system leavers and stayers. The project types reported in these metrics are the same for each metric, but the type of income and universe of clients differs. In addition, the projects reported within these tables are limited to CoC-funded projects.



Copyright 2025 Institute for Community Alliances. All Rights Reserved.

Measure 5: Number of First Time Homeless Persons

Goal: ↓

Metric 5a: Entering ES/SH/TH	↓	↓
Metric 5b: Entering ES/SH/TH and PH	↓	↓

FY2024 compared to FY2023 original submission
FY2024 compared to FY2023 resubmission

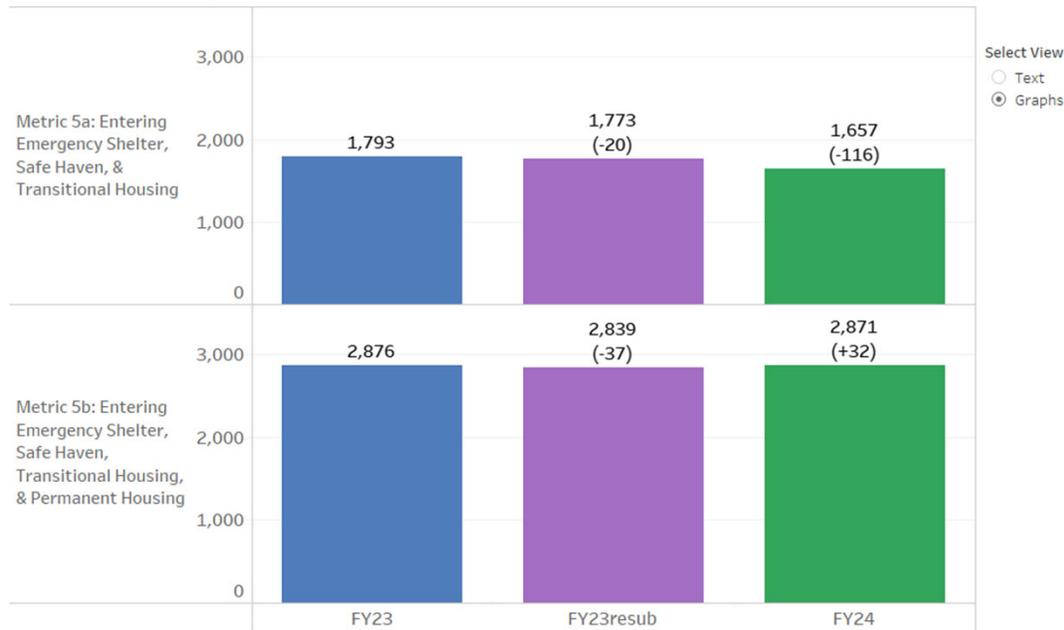


HUD System Performance Measures

Measure 5: Number of Persons Experiencing Homelessness for the First Time



From HDX: This measures the number of people entering the homeless system through ES, SH, or TH (Metric 5.1) or ES, SH, TH, or PH (Metric 5.2) and determines whether they have any prior enrollments in the HMIS over the past two years. Those with no prior enrollments are considered to be experiencing homelessness for the first time.



Copyright 2025 Institute for Community Alliances. All Rights Reserved.

Measure 7: Successful Exits/Retentions

Goal: ↑

	All Acceptable Exit Destinations	↑	↑
Metric 7a: Exits from Street Outreach	Permanent Destinations	↑	↑
	Temporary Destinations	↑	↑
Metric 7b1: Exits from Residential Settings		↑	↑
Metric 7b2: Retention of Permanent Housing		↓	↓

FY2024 compared to FY2023 original submission
 FY2024 compared to FY2023 resubmission

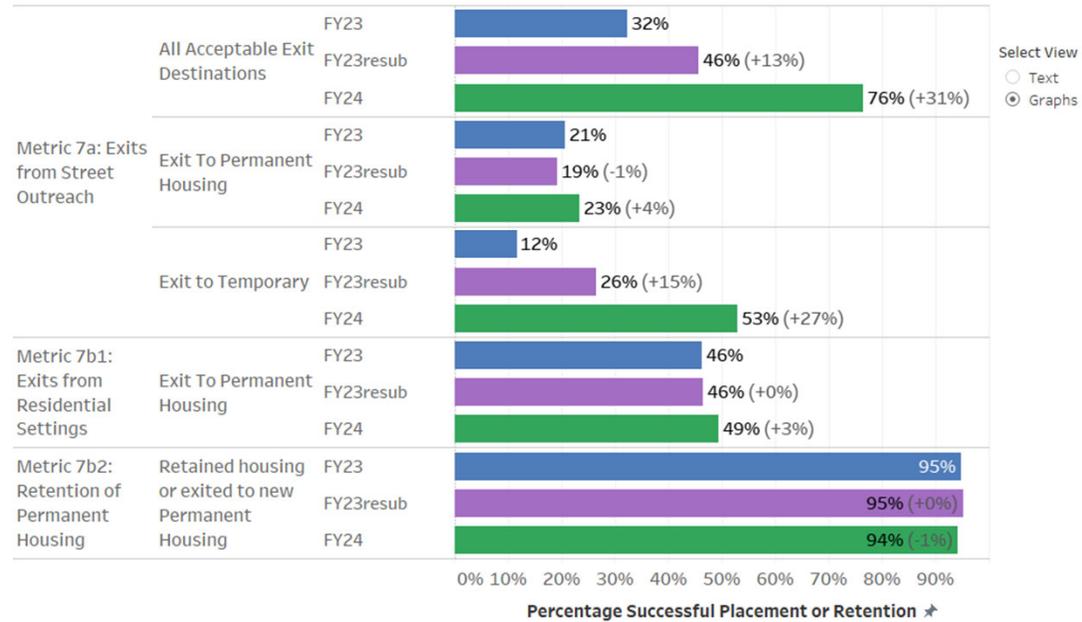


HUD System Performance Measures


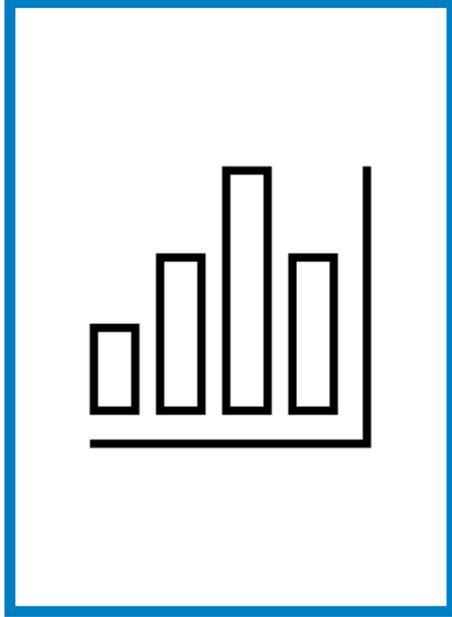
Measure 7: Successful Exits from Street Outreach and Successful Exits from or Retention of Permanent Housing



From HDX: This measures positive movement out of the homeless system and is divided into three tables: movement off the streets from Street Outreach (Metric 7a.1); movement into permanent housing situations from ES, SH, TH, and RRH (Metric 7b.1); and retention or exits to permanent housing situations from PH (other than PH-RRH).



Copyright 2025 Institute for Community Alliances. All Rights Reserved.



Do we
resubmit
or not?

Thank you

[HTTPS://ICALLIANCES.ORG/MISSOURI](https://icalliances.org/missouri)

Contact the helpdesk:
mohmis@icalliances.org